Brilliant White Shaker



Shipping Time:	Ships in 3-7 business days	Hinges:	6-way Adjustable, Concealed, European Soft Close Hinges
Style:	Shaker	Cabinet Interior:	UV Coated Natural Interior (Prepped-for-glass cabinets will be finished to match the cabinet
Face Frame:	3/4" x 1-3/4" Birch		fronts)
Door Frame:	Premium HDF (HDF is used to avoid cracking/warping)	Center Stile:	None (unless listed in the cabinet description) Metal Clip or Glue & Staple: Cabinets come with
Door Center:	Premium HDF (HDF is used to avoid cracking/warping)	Assembly Method:	Metal Clips (Cleats - not already installed on the cabinets) that can be used to assemble or the cabinets can be Glued and Stapled. If Staple &
Sides:	1/2" A-Grade Plywood		Glued, clips will not be used
Top & Bottom (Wall):	1/2" A-Grade Plywood	Finish:	7 step, acid-catalyzed finish process with a UV coating
Bottom (Base):	1/2" A-Grade Plywood	Toe Kick:	1/2" Plywood
Back Panel:	1/2" A-Grade Plywood Full Back	Installation Rail:	None
Shelves:	Adjustable 3/4" w/Front Edge Banding	Wall Cabinet Bottoms Finished (Exterior):	Yes
Base Cabinet Shelf Depth:	1/2	CARB Compliant:	Yes
Drawer Box:	5/8" solid hardwood, dovetailed drawer box, 5/16" Plywood Drawer Box Bottom, 5-Piece drawer front construction	Door Hinges:	Doors come pre-drilled for the hinges, the face frame has marks where to drill and the customer chooses Right or Left during assembly.
Drawer Glides:	Undermount, Full Extension, Soft Close Glides	Toe Kicks Included w/Base Cabinets:	Yes, but there will be a small gap when two cabinets are side by side, so the TKC (8' toe kick) is needed if cabinets are next to each other.
Base Corner Supports:	3/4" Solid Wood Corner Blocks	Sides Panels Finished:	Yes
Overlay:	Full		

Providence White



Cl · · · · · · · ·	TI. C I I		
Shipping Time:	This finish ships in 5-15 business days	Cabinet Interior:	Matches door finish
Style:	Recessed Square	Center Stile:	No center stile on cabinetry 24"W to 36"W
Face Frame:	3/4" Solid Birch	Assembly Method:	Steel Clip
Door Frame:	3/4" Solid Birch	Finish:	Waterborne UV Finish
Door Center:	MDF (MDF is used to avoid cracking/warping)	Toe Kick:	1/2" Plywood
Sides:	1/2" A-Grade plywood with wood veneer		
Top & Bottom (Wall):	1/2" A-Grade plywood with wood veneer	Installation Rail: Wall Cabinet Bottoms	1/2" Plywood
Bottom (Base):	3/8" A-Grade plywood with wood veneer	Finished (Exterior):	Yes
Back Panel:	1/2" Picture Frame recess style	CARB Compliant:	Yes
Shelves:	3/4 " A-Grade plywood with wood veneer	Door Hinges:	Hinged To The Right By Default. For Wall Cabinets The Face Frame Can Be Flipped. For Base Cabinets Unhinge The Door, Flip It, Screw Holes On The Opposite Side To Re-Hinge, And Then Fill The Original Holes (Touch Up Kit Can Be Purchased For This)
Base Cabinet Shelf Depth:	1/2		
Drawer Box:	Solid Wood 17mm (close to 3/4") sides, Drawer bottom 1/2" plywood, Drawer length 21".		
	Dovetail construction, Natural finish.	Toe Kicks Included w/Base	Yes
Drawer Glides:	Undermount, full extension with soft closing feature	Cabinets:	Yes
Base Corner Supports:	Wood corner brackets with wood I-beam construction	Sides Panels Finished: Installation Note:	For this full overlay door style, if a cabinet side is
Overlay:	Full with Butt doors		being installed against a wall, a narrow clearance may be necessary, depending on the decorative
Hinges:	Concealed 6-way adjustable with Soft Closing Feature		hardware that is being used, to make sure the cabinet door opens properly.

Dakota White



Shipping Time:	This finish ships in 5-15 business days	Cabinet Interior:	Matches door finish
Style:	Raised Square	Center Stile:	No center stile on cabinetry 24"W to 36"W
Face Frame:	3/4" Solid Birch	Assembly Method:	Steel Clip
Door Frame:	3/4" Solid Birch	Finish:	Waterborne UV Finish
Door Center:	MDF (MDF is used to avoid cracking/warping)	Toe Kick:	1/2" Plywood
Sides:	1/2" A-Grade plywood with wood veneer	100.11011	
Top & Bottom (Wall):	1/2" A-Grade plywood with wood veneer	Installation Rail: Wall Cabinet Bottoms	1/2" Plywood
Bottom (Base):	3/8" A-Grade plywood with wood veneer	Finished (Exterior):	Yes
Back Panel:	1/2" Picture Frame recess style	CARB Compliant:	Yes
Shelves:	3/4 " A-Grade plywood with wood veneer	_	Hinged To The Right By Default. For Wall Cabinets The Face Frame Can Be Flipped. For Base Cabinets Unhinge The Door, Flip It, Screw Holes On The
Base Cabinet Shelf Depth:	1/2	Door Hinges:	Opposite Side To Re-Hinge, And Then Fill The
Drawer Box:	Solid Wood 17mm (close to 3/4") sides, Drawer bottom 1/2" plywood, Drawer length 21".		Original Holes (Touch Up Kit Can Be Purchased For This)
	Dovetail construction, Natural finish.	Toe Kicks Included w/Base Cabinets:	Yes
Drawer Glides:	Undermount, full extension with soft closing feature	Sides Panels Finished:	Yes
Base Corner Supports:	Wood corner brackets with wood I-beam construction	Installation Note:	For this full overlay door style, if a cabinet side is
Overlay:	Full with Butt doors		being installed against a wall, a narrow clearance may be necessary, depending on the decorative
Hinges:	Concealed 6-way adjustable with Soft Closing Feature		hardware that is being used, to make sure the cabinet door opens properly.

Aspen White Shaker




Shipping Time:	This finish ships in 5-15 business days	Cabinet Interior:	Matches door finish
Style:	Shaker	Center Stile:	No center stile on cabinetry 24"W to 36"W
Face Frame:	3/4" Solid Birch	Assembly Method:	Steel Clip
Door Frame:	MDF (MDF is used to avoid cracking/warping)	Finish:	Polyurethane Finish
Door Center:	MDF (MDF is used to avoid cracking/warping)	Toe Kick:	1/2" Plywood
Sides:	1/2" A-Grade plywood with wood veneer	Installation Rail:	1/2" Plywood
Top & Bottom (Wall):	1/2" A-Grade plywood with wood veneer	Wall Cabinet Bottoms	1/2 Plywood
Bottom (Base):	3/8" A-Grade plywood with wood veneer	Finished (Exterior):	Yes
Back Panel:	1/2" Picture Frame recess style	CARB Compliant:	Yes
Shelves:	3/4 " A-Grade plywood with wood veneer	Door Hinges:	Hinged To The Right By Default. For Wall Cabinets The Face Frame Can Be Flipped. For Base Cabinets Unhinge The Door, Flip It, Screw Holes On The Opposite Side To Re-Hinge, And Then Fill The Original Holes (Touch Up Kit Can Be Purchased For This)
Base Cabinet Shelf Depth:	<i>Y</i> ₂		
Drawer Box:	Solid Wood 17mm (close to 3/4") sides, Drawer bottom 1/2" plywood, Drawer length 21".		
	Dovetail construction, Natural finish.	Toe Kicks Included w/Base	Yes
Drawer Glides:	Undermount, full extension with soft closing feature	Cabinets: Sides Panels Finished: Installation Note:	Yes
Base Corner Supports:	Wood corner brackets with wood I-beam construction		For this full overlay door style, if a cabinet side is
Overlay:	Full with butt doors		being installed against a wall, a narrow clearance may be necessary, depending on the decorative
Hinges:	Concealed 6-way adjustable with Soft Closing Feature		hardware that is being used, to make sure the cabinet door opens properly.

Lakewood White



Overlay:	Full		
Base Corner Supports:	3/4" Solid Wood Corner Blocks	Sides Panels Finished:	Yes
Drawer Glides:	Undermount, Full Extension, Soft Close Glides	Toe Kicks Included w/Base Cabinets:	Yes, but there will be a small gap when two cabinets are side by side, so the TKC (8' toe kick) is needed if cabinets are next to each other.
Drawer Box:	5/8" solid hardwood, dovetailed drawer box, 5/16" Plywood Drawer Box Bottom, 5-Piece drawer front construction	Door Hinges:	Doors come pre-drilled for the hinges, the face frame has marks where to drill and the customer chooses Right or Left during assembly.
Base Cabinet Shelf Depth:	1/2	CARB Compliant:	Yes
Shelves:	Adjustable 3/4" w/Front Edge Banding	Wall Cabinet Bottoms Finished (Exterior):	Yes
Back Panel:	1/2" A-Grade Plywood Full Back	Installation Rail:	None
Bottom (Base):	1/2" A-Grade Plywood	Toe Kick:	1/2" Plywood
Top & Bottom (Wall):	1/2" A-Grade Plywood	Finish:	7 step, acid-catalyzed finish process with a UV coating
Sides:	1/2" A-Grade Plywood		cabinets can be Glued and Stapled. If Staple & Glued, clips will not be used
Door Center:	Premium HDF (HDF is used to avoid cracking/warping)	Assembly Method:	Metal Clips (Cleats - not already installed on the cabinets) that can be used to assemble or the
Door Frame:	Premium HDF (HDF is used to avoid cracking/warping)	— Center Stile:	Metal Clip or Glue & Staple: Cabinets come with
Face Frame:	3/4" x 1-3/4" Birch	Center Stile:	fronts) None (unless listed in the cabinet description)
Style:	Raised	Cabinet Interior:	UV Coated Natural Interior (Prepped-for-glass cabinets will be finished to match the cabinet
Shipping Time:	Ships in 3-7 business days	Hinges:	6-way Adjustable, Concealed, European Soft Close Hinges

Charlotte White



Overlay:	Full		
Base Corner Supports:	Metal bracket reinforced corners		
Drawer Glides:	Full extension, soft closing, undermount glides		
Drawer Box:	Dovetail drawer boxes, 1/2" thick solid wood side panels		
Base Cabinet Shelf Depth:	18"		
Shelves:	3/4" plywood, adjustable, metal shelf rests	Sides Panels Finished:	Yes
Back Panel:	3" wide x 3/4" thick picture frame back with 1/4" plywood center	Door Hinges:	Doors can be flipped for a left or right assembly
Bottom (Base):	1/2" Plywood	CARB Compliant:	Yes
Top & Bottom (Wall):	1/2" Plywood	Installation Rail:	3/4" thick x 1-1/2" wide
Sides:	1/2" Plywood	Toe Kick:	1/2" thick, edge banded
Door Center:	MDF (MDF is used to avoid cracking/warping)	Finish:	Oil based finish
Door Frame:	Solid Maple	Assembly Method:	Nail/Screw/Glue
Face Frame:	3/4" x 1-1/2" Solid Wood	Center Stile:	None
Style:	Recessed	Cabinet Interior:	Clear coated natural maple interior
Shipping Time:	Ships in 5-15 business days	Hinges:	Soft-close

Arctic White Shaker



Shipping Time:	Ships in 3-7 business days	Hinges:	6-way Adjustable, Concealed European Hinges (soft close upgrade available)
Style:	Shaker	Cabinet Interior:	UV Coated Natural Interior (Prepped-for-glass cabinets will be finished to match the cabinet fronts)
Face Frame:	3/4" x 1-3/4" Birch	Center Stile:	None (unless listed in the cabinet description)
Door Frame:	HDF (HDF is used to avoid cracking/warping)		Metal Clip or Glue & Staple: Cabinets come with
Door Center:	HDF (HDF is used to avoid cracking/warping)	Assembly Method:	Metal Clips (Cleats - not already installed on the cabinets) that can be used to assemble or the cabinets can be Glued and Stapled. If Staple &
Sides:	1/2" A-Grade Plywood		Glued, clips will not be used
Top & Bottom (Wall):	1/2" A-Grade Plywood	Finish:	7 step, acid-catalyzed finish process with a UV coating and brushed glaze
Bottom (Base):	1/2" A-Grade Plywood	Toe Kick:	1/2" Plywood
Back Panel:	1/2" A-Grade Plywood Full Back	Installation Rail:	None
Shelves:	Adjustable 3/4" w/Front Edge Banding	Wall Cabinet Bottoms Finished (Exterior):	Yes
Base Cabinet Shelf Depth:	1/2	CARB Compliant:	Yes
Drawer Box:	5/8" solid hardwood, dovetailed drawer box, 5/16" Plywood Drawer Box Bottom, 5-Piece drawer front construction	Door Hinges:	Doors come pre-drilled for the hinges, the face frame has marks where to drill and the customer chooses Right or Left during assembly.
Drawer Glides:	Undermount, Epoxy Drawer Glides	Toe Kicks Included w/Base Cabinets:	Yes, but the SS-TKC (8' toe kick) is needed for all base cabinets to cover the unfinished sides since
Base Corner Supports:	3/4" Solid Wood Corner Blocks		the included toe kick fits in between the plywood side panels
Overlay:	Full	Sides Panels Finished:	Yes

Southport White Shaker



Shipping Time:	Ships in 5-15 business days	Hinges:	Soft-close
Style:	Shaker	Cabinet Interior:	Clear coated natural maple interior
Face Frame:	3/4" x 1-1/2" Solid Wood	Center Stile:	None
Door Frame:	Solid Maple	Assembly Method:	Nail/Screw/Glue
Door Center:	MDF (MDF is used to avoid cracking/warping)	Finish:	Oil based finish
Sides:	1/2" Plywood	Toe Kick:	1/2" thick, edge banded
Top & Bottom (Wall):	1/2" Plywood	Installation Rail:	3/4" thick x 1-1/2" wide
Bottom (Base):	1/2" Plywood	CARB Compliant:	Yes
Back Panel:	3" wide x 3/4" thick picture frame back with 1/4" plywood center	Door Hinges:	Doors can be flipped for a left or right assembly
Shelves:	3/4" plywood, adjustable, metal shelf rests	Sides Panels Finished:	Yes
Base Cabinet Shelf Depth:	18"		Scribe needs to be used for a wall cabinet against a wall or deeper cabinet/appliance. For base cabinets, leave use at least 3/4" to a 1" filler if base molding is being used, if not, then scribe is sufficient
Drawer Box:	Dovetail drawer boxes, 1/2" thick solid wood side panels	Design Note:	
Drawer Glides:	Full extension, soft closing, undermount glides		
Base Corner Supports:	Metal bracket reinforced corners		
Overlay:	Full		

Regency White



Shipping Time:	This finish ships in 5-15 business days	Cabinet Interior:	Matches door finish
Style:	Raised Square (5pc recessed drawer header)	Center Stile:	No center stile on cabinetry 24"W to 36"W
Face Frame:	3/4" Solid Birch	Assembly Method:	Steel Clip
Door Frame:	MDF (MDF is used to avoid cracking/warping)	Finish:	Polyurethane Finish with Glaze (Except KT)
Door Center:	MDF (MDF is used to avoid cracking/warping)	Toe Kick:	1/2" Plywood
Sides:	1/2" A-Grade plywood with wood veneer		<u> </u>
Top & Bottom (Wall):	1/2" A-Grade plywood with wood veneer	Installation Rail:	1/2" Plywood
Bottom (Base):	1/2" A-Grade plywood with wood veneer	Wall Cabinet Bottoms Finished (Exterior):	Yes
Back Panel:	1/2" Picture Frame recess style	CARB Compliant:	Yes
Shelves:	3/4 " A-Grade plywood with wood veneer	Door Hinges:	Hinged To The Right By Default. For Wall Cabinets The Face Frame Can Be Flipped. For Base Cabinet Unhinge The Door, Flip It, Screw Holes On The Opposite Side To Re-Hinge, And Then Fill The Original Holes (Touch Up Kit Can Be Purchased Fo This)
Base Cabinet Shelf Depth:	1/2		
Drawer Box:	Solid Wood 3/5" sides, Drawer bottom 1/2" plywood, Drawer length 21, Dovetail		
Diawei Box.	construction, Natural finish.	Toe Kicks Included w/Base Cabinets:	Yes
Drawer Glides:	Epoxy coated metal undermount	Sides Panels Finished:	Yes
Base Corner Supports:	Plastic corner brackets	Sides Fairers Finished.	For this full overlay door style, if a cabinet side is
Overlay:	Full with Butt doors	Installation Note:	being installed against a wall, a narrow clearance may be necessary, depending on the decorative
Hinges:	Concealed 6-way adjustable		hardware that is being used, to make sure the cabinet door opens properly.

Signature Vanilla Glaze



Shipping Time:	This finish ships in 5-15 business days	Cabinet Interior:	Matches door finish
Style:	Raised Square	Center Stile:	No center stile on cabinetry 24"W to 36"W
Face Frame:	3/4" Solid Birch	Assembly Method:	Steel Clip
Door Frame:	3/4" Solid Birch	Finish:	Waterborne UV Finish with Glaze
Door Center:	MDF (MDF is used to avoid cracking/warping)	Toe Kick:	1/2" Plywood
Sides:	1/2" A-Grade plywood with wood veneer		
Top & Bottom (Wall):	1/2" A-Grade plywood with wood veneer	Installation Rail: Wall Cabinet Bottoms	1/2" Plywood
Bottom (Base):	3/8" A-Grade plywood with wood veneer	Finished (Exterior):	Yes
Back Panel:	1/2" Picture Frame recess style	CARB Compliant:	Yes
Shelves:	3/4 " A-Grade plywood with wood veneer	Door Hinges:	Hinged To The Right By Default. For Wall Cabinets The Face Frame Can Be Flipped. For Base Cabinets Unhinge The Door, Flip It, Screw Holes On The Opposite Side To Re-Hinge, And Then Fill The
Base Cabinet Shelf Depth:	1/2		
Drawer Box:	Solid Wood 17mm (close to 3/4") sides, Drawer bottom 1/2" plywood, Drawer length 21".		Original Holes (Touch Up Kit Can Be Purchased For This)
Brawer Box.	Dovetail construction, Natural finish.	Toe Kicks Included w/Base	Yes
Drawer Glides:	Undermount, full extension with soft closing feature	Cabinets: Sides Panels Finished:	Yes
Base Corner Supports:	Wood corner brackets with wood I-beam construction	Signal American Informed.	For this full overlay door style, if a cabinet side is
Overlay:	Full with Butt doors	Installation Note:	being installed against a wall, a narrow clearance may be necessary, depending on the decorative
Hinges:	Concealed 6-way adjustable with Soft Closing Feature		hardware that is being used, to make sure the cabinet door opens properly.

Linen Shaker



Shipping Time:	Ships in 3-7 business days	Hinges:	6-way Adjustable, Concealed, European Soft Close Hinges
Style:	Shaker	Cabinet Interior:	UV Coated Natural Interior (Prepped-for-glass cabinets will be finished to match the cabinet
Face Frame:	3/4" x 1-3/4" Birch		fronts)
Door Frame:	Premium HDF (HDF is used to avoid cracking/warping)	Center Stile:	None (unless listed in the cabinet description) Metal Clip or Glue & Staple: Cabinets come with
Door Center:	Premium HDF (HDF is used to avoid cracking/warping)	Assembly Method:	Metal Clips (Cleats - not already installed on the cabinets) that can be used to assemble or the
Sides:	1/2" A-Grade Plywood		cabinets can be Glued and Stapled. If Staple & Glued, clips will not be used
Top & Bottom (Wall):	1/2" A-Grade Plywood	Finish:	7 step, acid-catalyzed finish process with a UV coating
Bottom (Base):	1/2" A-Grade Plywood	Toe Kick:	1/2" Plywood
Back Panel:	1/2" A-Grade Plywood Full Back	Installation Rail:	None
Shelves:	Adjustable 3/4" w/Front Edge Banding	Wall Cabinet Bottoms Finished (Exterior):	Yes
Base Cabinet Shelf Depth:	1/2	CARB Compliant:	Yes
Drawer Box:	5/8" solid hardwood, dovetailed drawer box, 5/16" Plywood Drawer Box Bottom, 5-Piece drawer front construction	Door Hinges:	Doors come pre-drilled for the hinges, the face frame has marks where to drill and the customer chooses Right or Left during assembly.
Drawer Glides:	Undermount, Full Extension, Soft Close Glides	Toe Kicks Included w/Base Cabinets:	Yes, but there will be a small gap when two cabinets are side by side, so the TKC (8' toe kick) is needed if cabinets are next to each other.
Base Corner Supports:	3/4" Solid Wood Corner Blocks	Sides Panels Finished:	Yes
Overlay:	Full	Jiues raileis riffisfieu:	res

French Vanilla Glaze



Shipping Time:	Ships in 5-15 business days	Cabinet Interior:	Natural Maple (Glass Door Cabinets will have matching interiors)
Style:	Raised Panel	Center Stile:	None
Face Frame:	3/4" Solid Maple	Assembly Method:	Staple/Nail/Glue
Door Frame:	3/4" Solid Maple	Finish:	Hand Applied Stain and Glaze
Door Center:	Solid Maple	Toe Kick:	1/2" Solid Maple
Sides:	1/2"Plywood	Installation Rail:	None
Top & Bottom (Wall):	1/2" Plywood	Wall Cabinet Bottoms Finished (Exterior):	No - Top And Bottom Are Unfinished Plywood
Bottom (Base):	1/2" Plywood	CARB Compliant:	Yes
Back Panel:	1/2" Plywood (Sink Base/Vanity Cabinets - except vanity drawer bases - do not have back panels but do have hanging rails)	· · · ·	Pre-Drilled To The Right - Wall Cabinets Can Be Flipped, Base Cabinets Will Have To Have The Hinges Moved To The Opposite Side. Holes Can Be Filled If Preferred, But They Will Only Be Visible When The Door Is Open.
Shelves:	5/8" Thick Plywood, Adjustable with Metal Shelf Rests	Door Hinges:	
Base Cabinet Shelf Depth:	1/2	Toe Kicks Included w/Base	Yes
Drawer Box:	Dovetail, 1/2" Thick Solid Wood Sides, 3/8" Plywood Bottoms	Cabinets: Sides Panels Finished:	Yes
Drawer Glides:	Full Extension, Undermounted, Soft Close, Steel Concealed Drawer Glides		For this full overlay door style, if a cabinet is being installed against a wall, a 1/2" clearance is recommended between the wall and side of the
Base Corner Supports:	Metal Bracket Reinforcements for Base Cabinets		
Overlay:	Full	Installation Note:	cabinet to allow the door to open properly. Scribe molding can usually be used for very narrow spaces,
Hinges:	Soft Close, 4-6 Way Adjustable European Concealed Metal Hinges		however, only choose that option if the design doesn't allow for a 1/2" clearance.

Casselton Ivory



Shipping Time:	Ships in 3-7 business days	Hinges:	Soft-close
Style:	Raised	Cabinet Interior:	Clear coated natural maple interior
Face Frame:	3/4" x 1-1/2" Solid Wood	Center Stile:	None
Door Frame:	Solid Maple	Assembly Method:	Nail/Screw/Glue
Door Center:	MDF (MDF is used to avoid cracking/warping)	Finish:	Oil based finish
Sides:	1/2" Plywood	Toe Kick:	1/2" thick, edge banded
Top & Bottom (Wall):	1/2" Plywood	Installation Rail:	3/4" thick x 1-1/2" wide
Bottom (Base):	1/2" Plywood	CARB Compliant:	Yes
Back Panel:	3" wide x 3/4" thick picture frame back with 1/4" plywood center	Door Hinges:	Doors can be flipped for a left or right assembly
Shelves:	3/4" plywood, adjustable, metal shelf rests	Sides Panels Finished:	Yes
Base Cabinet Shelf Depth:	18"		Scribe needs to be used for a wall cabinet against a wall or deeper cabinet/appliance. For base cabinets,
Drawer Box:	Dovetail drawer boxes, 1/2" thick solid wood side panels	Design Note:	leave use at least 3/4" to a 1" filler if base molding is being used, if not, then scribe is sufficient
Drawer Glides:	Full extension, soft closing, undermount glides		
Base Corner Supports:	Metal bracket reinforced corners		
Overlay:	Full		

Phoenix Cream Glaze



Overlay:	Full		
Base Corner Supports:	Metal bracket reinforced corners		
Drawer Glides:	Full extension, soft closing, undermount glides		
Drawer Box:	Dovetail drawer boxes, 1/2" thick solid wood side panels	Design Note:	Scribe needs to be used for a wall cabinet against a wall or deeper cabinet/appliance. For base cabinets, leave use at least 3/4" to a 1" filler if base molding is being used, if not, then scribe is sufficient
Base Cabinet Shelf Depth:	18"	Daving Nata	
Shelves:	3/4" plywood, adjustable, metal shelf rests	Sides Panels Finished:	Yes
Back Panel:	3" wide x 3/4" thick picture frame back with 1/4" plywood center	Door Hinges:	Doors can be flipped for a left or right assembly
Bottom (Base):	1/2" Plywood	CARB Compliant:	Yes
Top & Bottom (Wall):	1/2" Plywood	Installation Rail:	3/4" thick x 1-1/2" wide
Sides:	1/2" Plywood	Toe Kick:	1/2" thick, edge banded
Door Center:	MDF (MDF is used to avoid cracking/warping)	Finish:	Oil based finish
Door Frame:	Solid Maple	Assembly Method:	Nail/Screw/Glue
Face Frame:	3/4" x 1-1/2" Solid Wood	Center Stile:	None
Style:	Raised	Cabinet Interior:	Clear coated natural maple interior
Shipping Time:	Ships in 5-15 business days	Hinges:	Soft-close

Cambridge Antique White Glaze




Shipping Time:	Ships in 3-7 business days	Hinges:	6-way Adjustable, Concealed, European Soft Close Hinges
Style:	Raised Square	Cabinet Interior:	UV Coated Natural Interior (Prepped-for-glass cabinets will be finished to match the cabinet fronts)
Face Frame:	3/4" x 1-3/4" Birch	Center Stile:	None (unless listed in the cabinet description)
Door Frame:	3/4" Solid Birch, Mitered Doors	Center Stile.	Metal Clip or Glue & Staple: Cabinets come with
Door Center:	Premium MDF (MDF is used to avoid cracking/warping)	Assembly Method:	Metal Clips (Cleats - not already installed on the cabinets) that can be used to assemble or the
Sides:	1/2" A-Grade Plywood		cabinets can be Glued and Stapled. If Staple & Glued, clips will not be used
Top & Bottom (Wall):	1/2" A-Grade Plywood	Finish:	7 step, acid-catalyzed finish process with a UV coating and brushed glaze
Bottom (Base):	1/2" A-Grade Plywood	Toe Kick:	1/2" Plywood
Back Panel:	1/2" A-Grade Plywood Full Back	Installation Rail:	None
Shelves:	Adjustable 3/4" w/Front Edge Banding	Wall Cabinet Bottoms Finished (Exterior):	Yes
Base Cabinet Shelf Depth:	1/2	CARB Compliant:	Yes
Drawer Box:	5/8" solid hardwood, dovetailed drawer box, 5/16" Plywood Drawer Box Bottom, 5-Piece drawer front construction	Door Hinges:	Doors come pre-drilled for the hinges, the face frame has marks where to drill and the customer chooses Right or Left during assembly.
Drawer Glides:	Undermount, Full Extension, Soft Close Glides	Toe Kicks Included w/Base Cabinets:	Yes, but there will be a small gap when two cabinets are side by side, so the TKC (8' toe kick) is needed if cabinets are next to each other.
Base Corner Supports:	3/4" Solid Wood Corner Blocks	Sides Panels Finished:	Yes
Overlay:	Full		

Brantley Antique White Glaze



Shipping Time:	Ships in 3-7 business days	Hinges:	6-way Adjustable, Concealed, European Soft Close Hinges
Style:	Recessed Panel	Cabinet Interior:	UV Coated Natural Interior (Prepped-for-glass cabinets will be finished to match the cabinet
Face Frame:	3/4" x 1-3/4" Birch	Center Stile:	fronts) None (unless listed in the cabinet description)
Door Frame:	3/4" Solid Birch, Mitered Doors		Metal Clip or Glue & Staple: Cabinets come with
Door Center:	Premium MDF (MDF is used to avoid cracking/warping)	Assembly Method:	Metal Clips (Cleats - not already installed on the cabinets) that can be used to assemble or the cabinets can be Glued and Stapled. If Staple &
Sides:	1/2" A-Grade Plywood		Glued, clips will not be used
Top & Bottom (Wall):	1/2" A-Grade Plywood	Finish:	7 step, acid-catalyzed finish process with a UV coating and brushed glaze
Bottom (Base):	1/2" A-Grade Plywood	Toe Kick:	1/2" Plywood
Back Panel:	1/2" A-Grade Plywood Full Back	Installation Rail:	None
Shelves:	Adjustable 3/4" w/Front Edge Banding	Wall Cabinet Bottoms Finished (Exterior):	Yes
Base Cabinet Shelf Depth:	1/2	CARB Compliant:	Yes
Drawer Box:	5/8" solid hardwood, dovetailed drawer box, 5/16" Plywood Drawer Box Bottom, 5-Piece drawer front construction	Door Hinges:	Doors come pre-drilled for the hinges, the face frame has marks where to drill and the customer chooses Right or Left during assembly.
Drawer Glides:	Undermount, Full Extension, Soft Close Glides	Toe Kicks Included w/Base Cabinets:	Yes, but there will be a small gap when two cabinets are side by side, so the TKC (8' toe kick) is needed if cabinets are next to each other.
Base Corner Supports:	3/4" Solid Wood Corner Blocks	Sides Panels Finished:	Yes
Overlay:	Full		

Lakewood Stone



Overlay:	Full		
Base Corner Supports:	3/4" Solid Wood Corner Blocks	Sides Panels Finished:	Yes
Drawer Glides:	Undermount, Full Extension, Soft Close Glides	Toe Kicks Included w/Base Cabinets:	Yes, but there will be a small gap when two cabinets are side by side, so the TKC (8' toe kick) is needed if cabinets are next to each other.
Drawer Box:	5/8" solid hardwood, dovetailed drawer box, 5/16" Plywood Drawer Box Bottom, 5-Piece drawer front construction	Door Hinges:	Doors come pre-drilled for the hinges, the face frame has marks where to drill and the customer chooses Right or Left during assembly.
Base Cabinet Shelf Depth:	1/2	CARB Compliant:	Yes
Shelves:	Adjustable 3/4" w/Front Edge Banding	Wall Cabinet Bottoms Finished (Exterior):	Yes
Back Panel:	1/2" A-Grade Plywood Full Back	Installation Rail:	None
Bottom (Base):	1/2" A-Grade Plywood	Toe Kick:	1/2" Plywood
Top & Bottom (Wall):	1/2" A-Grade Plywood	Finish:	7 step, acid-catalyzed finish process with a UV coating
Sides:	1/2" A-Grade Plywood		cabinets can be Glued and Stapled. If Staple & Glued, clips will not be used
Door Center:	Premium HDF (HDF is used to avoid cracking/warping)	Assembly Method:	Metal Clips (Cleats - not already installed on the cabinets) that can be used to assemble or the
Door Frame:	Premium HDF (HDF is used to avoid cracking/warping)	— Center stile.	Metal Clip or Glue & Staple: Cabinets come with
Face Frame:	3/4" x 1-3/4" Birch	Center Stile:	fronts) None (unless listed in the cabinet description)
Style:	Raised	Cabinet Interior:	UV Coated Natural Interior (Prepped-for-glass cabinets will be finished to match the cabinet
Shipping Time:	Ships in 3-7 business days	Hinges:	6-way Adjustable, Concealed, European Soft Close Hinges

Stone Shaker



Shipping Time:	Ships in 3-7 business days	Cabinet Interior:	UV Coated Natural Interior (Prepped-for-glass cabinets will be finished to match the cabinet fronts)
Style:	Shaker	Center Stile:	None (unless listed in the cabinet description)
Face Frame:	3/4" x 1-3/4" Birch		Metal Clip or Glue & Staple: Cabinets come with Metal
Door Frame:	3/4" HDF (HDF is used to avoid cracking/warping)	Assembly Method:	Clips (Cleats - not already installed on the cabinets) that can be used to assemble or the cabinets can be
Door Center:	HDF (HDF is used to avoid cracking/warping)	Assembly Method.	Glued and Stapled. If Staple & Glued, clips will not be
Sides:	1/2" A-Grade Plywood		used
Top & Bottom (Wall):	1/2" A-Grade Plywood	Finish:	7 step, acid-catalyzed finish process with a UV coating
Bottom (Base):	1/2" A-Grade Plywood	Toe Kick:	1/2" Plywood
Back Panel:	1/2" A-Grade Plywood Full Back	Installation Rail:	None
Shelves:	Adjustable 3/4" w/Front Edge Banding	Wall Cabinet Bottoms Finished (Exterior):	Yes
Base Cabinet Shelf Depth:	1/2	CARB Compliant:	Yes
Drawer Box:	5/8" solid hardwood, dovetailed drawer box, 5/16" Plywood Drawer Box Bottom, 5-Piece drawer front construction	Door Hinges:	Doors come pre-drilled for the hinges, the face frame has marks where to drill and the customer chooses Right or Left during assembly.
Drawer Glides:	Undermount, Full Extension, Soft Close Glides	Toe Kicks Included	Yes, but there will be a small gap when two cabinets
Base Corner Supports:	3/4" Solid Wood Corner Blocks	w/Base Cabinets:	are side by side, so the TKC (8' toe kick) is needed if cabinets are next to each other.
Overlay:	Full	Sides Panels Finished:	Yes
Hinges:	6-way Adjustable, Concealed, European Soft Close Hinges	Installation/Designer Note:	Cabinet specs are subject to change without notice. *Cabinet measurements are typically converted from metric to inches and manufacturers will commonly round up to the nearest 1/4 inch. This can cause a measurement to be off by a fraction of an inch (less than 1/4") which is within normal industry standards*

Charlotte Grey



Shipping Time:	Ships in 5-15 business days	Hinges:	Soft-close Soft-close
Style:	Recessed	Cabinet Interior:	Clear coated natural maple interior
Face Frame:	3/4" x 1-1/2" Solid Wood	Center Stile:	None
Door Frame:	Solid Maple	Assembly Method:	Nail/Screw/Glue
Door Center:	MDF (MDF is used to avoid cracking/warping)	Finish:	Oil based finish
Sides:	1/2" Plywood	Toe Kick:	1/2" thick, edge banded
Top & Bottom (Wall):	1/2" Plywood	Installation Rail:	3/4" thick x 1-1/2" wide
Bottom (Base):	1/2" Plywood	CARB Compliant:	Yes
Back Panel:	3" wide x 3/4" thick picture frame back with 1/4" plywood center	Door Hinges:	Doors can be flipped for a left or right assembly
Shelves:	3/4" plywood, adjustable, metal shelf rests	Sides Panels Finished:	Yes
Base Cabinet Shelf Depth:	18"		
Drawer Box:	Dovetail drawer boxes, 1/2" thick solid wood side panels		
Drawer Glides:	Full extension, soft closing, undermount glides		
Base Corner Supports:	Metal bracket reinforced corners		
Overlay:	Full		

Heather Grey Shaker



Shipping Time:	This finish ships in 5-15 business days	Cabinet Interior:	Matches door finish	
Style:	Shaker	Center Stile:	No center stile on cabinetry 24"W to 36"W	
Face Frame:	3/4" Solid Eucalyptus Grandis	Assembly Method:	Steel Clip	
Door Frame:	3/4" Solid Eucalyptus Grandis	Finish:	Waterborne UV Finish	
Door Center:	13/16" Solid Eucalyptus Grandis	Toe Kick:	1/2" Plywood	
Sides:	1/2" A-Grade plywood with wood veneer			
Top & Bottom (Wall):	1/2" A-Grade plywood with wood veneer	Installation Rail:	1/2" Plywood	
Bottom (Base):	3/8" A-Grade plywood with wood veneer	Wall Cabinet Bottoms Finished (Exterior):	Yes	
	Wall Cabinets: 1/2" Picture Frame recess style.	CARB Compliant:	Yes	
Back Panel:	Most Base Cabinets: 1/2" FULL Back (some base cabinets will have a picture frame recessed back)		Hinged To The Right By Default. For Wall Cabinets The Face Frame Can Be Flipped. For Base Cabinets	
Shelves:	3/4 " A-Grade plywood with wood veneer	Door Hinges:	Unhinge The Door, Flip It, Screw Holes On The Opposite Side To Re-Hinge, And Then Fill The Original Holes (Touch Up Kit Can Be Purchased For	
Base Cabinet Shelf Depth:	1/2			
Drawer Box:	Solid Wood 17mm (close to 3/4") sides, Drawer bottom 1/2" plywood, Drawer length 21". Dovetail construction, Natural finish.	Toe Kicks Included w/Base Cabinets:	This) Yes	
Drawer Glides:	Undermount, full extension with soft closing feature	Sides Panels Finished:	Yes	
Base Corner Supports:	Wood corner brackets with wood I-beam construction	Installation Note:	For this full overlay door style, if a cabinet side is being installed against a wall, a narrow clearance may be necessary, depending on the decorative hardware that is being used, to make sure the	
Overlay:	Full with Butt doors			
Hinges:	Concealed 6-way adjustable with Soft Closing Feature		cabinet door opens properly.	

Graphite Grey Shaker



Shipping Time:	Ships in 3-7 business days	Hinges:	6-way Adjustable, Concealed, European Soft Close Hinges
Style:	Shaker	Cabinet Interior:	UV Coated Natural Interior (Prepped-for-glass cabinets will be finished to match the cabinet
Face Frame:	3/4" x 1-3/4" Birch	Center Stile:	Nana (unless listed in the sphinet description)
Door Frame:	3/4" Solid Birch	Center stile.	None (unless listed in the cabinet description) Metal Clip or Glue & Staple: Cabinets come with
Door Center:	Premium MDF (MDF is used to avoid cracking/warping)	Assembly Method:	Metal Clips (Cleats - not already installed on the cabinets) that can be used to assemble or the
Sides:	1/2" A-Grade Plywood		cabinets can be Glued and Stapled. If Staple & Glued, clips will not be used
Top & Bottom (Wall):	1/2" A-Grade Plywood	Finish:	7 step, acid-catalyzed finish process with a UV coating
Bottom (Base):	1/2" A-Grade Plywood	Toe Kick:	1/2" Plywood
Back Panel:	1/2" A-Grade Plywood Full Back	Installation Rail:	None
Shelves:	Adjustable 3/4" w/Front Edge Banding	Wall Cabinet Bottoms Finished (Exterior):	Yes
Base Cabinet Shelf Depth:	1/2	CARB Compliant:	Yes
Drawer Box:	5/8" solid hardwood, dovetailed drawer box, 5/16" Plywood Drawer Box Bottom, 5-Piece drawer front construction	Door Hinges:	Doors come pre-drilled for the hinges, the face frame has marks where to drill and the customer chooses Right or Left during assembly.
Drawer Glides:	Undermount, Full Extension, Soft Close Glides	Toe Kicks Included w/Base Cabinets:	Yes, but there will be a small gap when two cabinets are side by side, so the TKC (8' toe kick) is needed if cabinets are next to each other.
Base Corner Supports:	3/4" Solid Wood Corner Blocks	Sides Panels Finished:	Yes
Overlay:	Full		


Charcoal Grey Shaker



Shipping Time:	Ships in 3-7 business days	
Style:	Shaker	
Face Frame:	3/4" x 1-3/4" Birch	
Door Frame:	3/4" Solid Birch	
Door Center:	Premium MDF (MDF is used to avoid cracking/warping)	
Sides:	1/2" A-Grade Plywood	
Top & Bottom (Wall):	1/2" A-Grade Plywood	
Bottom (Base):	1/2" A-Grade Plywood	
Back Panel:	1/2" A-Grade Plywood Full Back	
Shelves:	Adjustable 3/4" w/Front Edge Banding	
Base Cabinet Shelf Depth:	1/2	
Drawer Box:	5/8" solid hardwood, dovetailed drawer box, 5/16" Plywood Drawer Box Bottom, 5-Piece drawer front construction	
Drawer Glides:	Undermount, Full Extension, Soft Close Glides	
Base Corner Supports:	3/4" Solid Wood Corner Blocks	
Overlay:	Full	

Hinges:	6-way Adjustable, Concealed, European Soft Close Hinges
Cabinet Interior:	UV Coated Natural Interior (Prepped-for-glass cabinets will be finished to match the cabinet fronts)
Center Stile:	None (unless listed in the cabinet description)
Assembly Method:	Metal Clip or Glue & Staple: Cabinets come with Metal Clips (Cleats - not already installed on the cabinets) that can be used to assemble or the cabinets can be Glued and Stapled. If Staple & Glued, clips will not be used
Finish:	7 step, acid-catalyzed finish process with a UV coating
Toe Kick:	1/2" Plywood
Installation Rail:	None
Wall Cabinet Bottoms Finished (Exterior):	Yes
CARB Compliant:	Yes
Door Hinges:	Doors come pre-drilled for the hinges, the face frame has marks where to drill and the customer chooses Right or Left during assembly.
Toe Kicks Included w/Base Cabinets:	Yes, but there will be a small gap when two cabinets are side by side, so the TKC (8' toe kick) is needed if cabinets are next to each other.
Sides Panels Finished:	Yes

Natural Grey Shaker



Shipping Time:	This finish ships in 5-15 business days	Cabinet Interior:	Matches door finish
Style:	Shaker	Center Stile:	No center stile on cabinetry 24"W to 36"W
Face Frame:	3/4" Solid Birch	Assembly Method:	Steel Clip
Door Frame:	3/4" Solid Maple	Finish:	Waterborne UV Finish
Door Center:	MDF (MDF is used to avoid cracking/warping) with a maple veneer	Toe Kick:	1/2" Plywood
Sides:	1/2" A-Grade plywood with wood veneer	Installation Rail:	1/2" Plywood
Top & Bottom (Wall):	1/2" A-Grade plywood with wood veneer	Wall Cabinet Bottoms	
Bottom (Base):	3/8" A-Grade plywood with wood veneer	Finished (Exterior):	Yes
Back Panel:	1/2" Picture Frame recess style	CARB Compliant:	Yes
Shelves:	3/4 " A-Grade plywood with wood veneer	Door Hinges:	Hinged To The Right By Default. For Wall Cabinets The Face Frame Can Be Flipped. For Base Cabinets Unhinge The Door, Flip It, Screw Holes On The Opposite Side To Re-Hinge, And Then Fill The Original Holes (Touch Up Kit Can Be Purchased For This)
Base Cabinet Shelf Depth:	1/2		
Drawer Box:	Solid Wood 17mm (close to 3/4") sides, Drawer bottom 1/2" plywood, Drawer length 21".		
Drawer Box.	Dovetail construction, Natural finish.	Toe Kicks Included w/Base Cabinets:	Yes
Drawer Glides:	Undermount, full extension with soft closing feature	Sides Panels Finished:	Yes
Base Corner Supports:	Wood corner brackets with wood I-beam construction		For this full overlay door style, if a cabinet side is
Overlay:	Full with Butt doors	Installation Note:	being installed against a wall, a narrow clearance may be necessary, depending on the decorative hardware that is being used, to make sure the cabinet door opens properly.
Hinges:	Concealed 6-way adjustable with Soft Closing Feature	-	

Providence Slate Grey



Shipping Time:	This finish ships in 5-15 business days	Cabinet Interior:	Matches door finish
Style:	Recessed square	Center Stile:	No center stile on cabinetry 24"W to 36"W
Face Frame:	3/4" Solid Eucalyptus Grandis	Assembly Method:	Steel Clip
Door Frame:	3/4" Solid Eucalyptus Grandis	Finish:	Waterborne UV Finish
Door Center:	1/2" Solid Eucalyptus Grandis	Toe Kick:	1/2" Plywood
Sides:	1/2" A-Grade plywood with wood veneer		
Top & Bottom (Wall):	1/2" A-Grade plywood with wood veneer	Installation Rail:	1/2" Plywood
Bottom (Base):	3/8" A-Grade plywood with wood veneer	Wall Cabinet Bottoms Finished (Exterior):	Yes
	Wall Cabinets: 1/2" Picture Frame recess style.	CARB Compliant:	Yes
Back Panel:	Most Base Cabinets: 1/2" FULL Back (some base cabinets will have a picture frame recessed back)	Door Hinges:	Hinged To The Right By Default. For Wall Cabinets The Face Frame Can Be Flipped. For Base Cabinets Unhinge The Door, Flip It, Screw Holes On The Opposite Side To Re-Hinge, And Then Fill The Original Holes (Touch Up Kit Can Be Purchased For
Shelves:	3/4 " A-Grade plywood with wood veneer		
Base Cabinet Shelf Depth:	1/2		
Drawer Box:	Solid Wood 17mm (close to 3/4") sides, Drawer bottom 1/2" plywood, Drawer length 21". Dovetail construction, Natural finish.	Toe Kicks Included w/Base Cabinets:	This) Yes
Drawer Glides:	Undermount, full extension with soft closing feature	Sides Panels Finished:	Yes
Base Corner Supports:	Wood corner brackets with wood I-beam construction	Installation Note:	For this full overlay door style, if a cabinet side is being installed against a wall, a narrow clearance
Overlay:	Full with Butt doors		may be necessary, depending on the decorative hardware that is being used, to make sure the
Hinges:	Concealed 6-way adjustable with Soft Closing Feature		cabinet door opens properly.

Providence Natural Grey



Shipping Time:	This finish ships in 5-15 business days	Hinges:	Concealed 6-way adjustable with Soft Closing Feature
Style:	Recessed	Cabinet Interior:	Matches door finish
Face Frame:	3/4" Solid Birch	Center Stile:	No center stile on cabinetry 24"W to 36"W
Door Frame:	3/4" Solid Birch	Assembly Method:	Steel Clip
Door Center:	MDF w/Maple Veneer (MDF is used to avoid cracking/warping)	Finish:	Waterborne UV Finish
Sides:	1/2" A-Grade plywood with wood veneer	Toe Kick:	1/2" Plywood
Top & Bottom (Wall):	1/2" A-Grade plywood with wood veneer	Installation Rail:	1/2" Plywood
Bottom (Base):	3/8" A-Grade plywood with wood veneer	Wall Cabinet Bottoms Finished (Exterior):	Yes
Back Panel:	1/2" Picture Frame recess style	CARB Compliant:	Yes
Shelves:	3/4 " A-Grade plywood with wood veneer		Hinged To The Right By Default. Please Use Drop
Base Cabinet Shelf Depth:	1/2	Door Hinges:	Down Options For Each Cabinet To Change Hinging From Right To Left
Drawer Box:	Solid Wood 17mm (close to 3/4") sides, Drawer bottom 1/2" plywood, Drawer length 21".	Toe Kicks Included w/Base Cabinets:	Yes
Drawer Glides:	Dovetail construction, Natural finish. Undermount, full extension with soft closing feature	Sides Panels Finished:	Yes For this full overlay door style, if a cabinet side is
Base Corner Supports:	Wood corner brackets with wood I-beam construction	Installation Note:	being installed against a wall, a narrow clearance may be necessary, depending on the decorative
Overlay:	Full with Butt doors		hardware that is being used, to make sure the cabinet door opens properly.

Harvest Oak



Shipping Time:	This finish ships in 5-15 business days	Cabinet Interior:	Matches door finish
Style:	Raised Square (5 piece decor header)	Center Stile:	No center stile on cabinetry 24"W to 36"W
Face Frame:	3/4" Solid Wood	Assembly Method:	Steel Clip
Door Frame:	3/4" Solid Oak	Finish:	Polyurethane Finish
Door Center:	MDF with Oak Veneer (MDF is used to avoid cracking/warping)	Toe Kick:	1/2" Plywood
Sides:	1/2" A-Grade plywood with wood veneer	In stallation Daile	1/3# Dhave and
Top & Bottom (Wall):	1/2" A-Grade plywood with wood veneer	Installation Rail:	1/2" Plywood
Bottom (Base):	1/2" A-Grade plywood with wood veneer	Wall Cabinet Bottoms Finished (Exterior):	Yes
	· · · · · ·	CARB Compliant:	Yes
Back Panel:	1/2" Picture Frame recess style	Door Hinges:	Hinged To The Right By Default. For Wall Cabinets The Face Frame Can Be Flipped. For Base Cabinet Unhinge The Door, Flip It, Screw Holes On The Opposite Side To Re-Hinge, And Then Fill The
Shelves:	3/4 " A-Grade plywood with wood veneer		
Base Cabinet Shelf Depth:	1/2		
	Solid Wood 3/5" sides, Drawer bottom 1/2"		Original Holes (Touch Up Kit Can Be Purchased Fo This)
Drawer Box:	plywood, Drawer length 21". Rabbet joint construction, Natural Oak finish.	Toe Kicks Included w/Base Cabinets:	Yes
Drawer Glides:	Epoxy coated metal side mount	Sides Panels Finished:	Yes
Base Corner Supports:	Plastic corner brackets	Sides i difeis i lilistied.	
Overlay:	Full with butt doors	Installation Note:	For this full overlay door style, if a cabinet side is being installed against a wall, a narrow clearance may be necessary, depending on the decorative
Hinges:	Concealed 6-way adjustable		hardware that is being used, to make sure the cabinet door opens properly.

Shaker Honey



Shipping Time:	This finish ships in 5-15 business days	Cabinet Interior:	Matches door finish
Style:	Shaker	Center Stile:	No center stile on cabinetry 24"W to 36"W
Face Frame:	3/4" Solid Birch	Assembly Method:	Steel Clip
Door Frame:	3/4" Solid Birch	Finish:	Waterborne UV Finish from Sherwin Williams
Door Center:	MDF with Birch Veneer (MDF is used to avoid cracking/warping)	Toe Kick:	1/2" Plywood
Sides:	1/2" A-Grade plywood with wood veneer	Installation Poils	
Top & Bottom (Wall):	1/2" A-Grade plywood with wood veneer	Installation Rail: Wall Cabinet Bottoms	1/2" Plywood
Bottom (Base):	3/8" A-Grade plywood with wood veneer	Finished (Exterior):	Yes
Back Panel:	1/2" Picture Frame recess style	CARB Compliant:	Yes
Shelves:	3/4 " A-Grade plywood with wood veneer	Door Hinges:	Hinged To The Right By Default. For Wall Cabinets The Face Frame Can Be Flipped. For Base Cabinet Unhinge The Door, Flip It, Screw Holes On The Opposite Side To Re-Hinge, And Then Fill The Original Holes (Touch Up Kit Can Be Purchased Fo
Base Cabinet Shelf Depth:	1/2		
Danier Barr	Solid Wood 17mm (close to 3/4") sides, Drawer	-	
Drawer Box:	bottom 1/2" plywood, Drawer length 21". Dovetail construction, Natural finish.	Toe Kicks Included w/Base	Yes
Drawer Glides:	Undermount, full extension with soft closing feature	Cabinets: Sides Panels Finished:	Yes
Base Corner Supports:	Wood corner brackets with wood I-beam construction	Jues raneis Fillistieu.	For this full overlay door style, if a cabinet side is
Overlay:	Full with butt doors	Installation Note:	being installed against a wall, a narrow clearance may be necessary, depending on the decorative
Hinges:	Concealed 6-way adjustable with Soft Closing Feature		hardware that is being used, to make sure the cabinet door opens properly.

Regency Spiced Glaze



Shipping Time:	This finish ships in 5-15 business days	Cabinet Interior:	Matches door finish
Style:	Raised Square (5pc recessed drawer header)	Center Stile:	No center stile on cabinetry 24"W to 36"W
Face Frame:	3/4" Solid Birch	Assembly Method:	Steel Clip
Door Frame:	3/4" Solid Birch	Finish:	Polyurethane Finish with Glaze (Except KT)
Door Center:	MDF with Birch Veneer (MDF is used to avoid cracking/warping)	Toe Kick:	1/2" Plywood
Sides:	1/2" A-Grade plywood with wood veneer	Installation Daile	1/2 Dharand
Top & Bottom (Wall):	1/2" A-Grade plywood with wood veneer	Installation Rail:	1/2" Plywood
Bottom (Base):	1/2" A-Grade plywood with wood veneer	Wall Cabinet Bottoms Finished (Exterior):	Yes
Back Panel:	1/2" Picture Frame recess style	CARB Compliant:	Yes
Shelves:	3/4 " A-Grade plywood with wood veneer	Door Hinges:	Hinged To The Right By Default. For Wall Cabinet The Face Frame Can Be Flipped. For Base Cabinet Unhinge The Door, Flip It, Screw Holes On The Opposite Side To Re-Hinge, And Then Fill The Original Holes (Touch Up Kit Can Be Purchased Fo
Base Cabinet Shelf Depth:	1/2		
	Solid Wood 3/5" sides, Drawer bottom 1/2"		
Drawer Box:	plywood, Drawer length 21, Dovetail construction, Natural finish.	Toe Kicks Included w/Base Cabinets:	Yes
Drawer Glides:	Epoxy coated metal undermount	Sides Panels Finished:	Yes
Base Corner Supports:	Plastic corner brackets	Sides Fairers Fillistica.	For this full overlay door style, if a cabinet side is
Overlay:	Full with Butt doors	Installation Note:	being installed against a wall, a narrow clearance may be necessary, depending on the decorative
Hinges:	Concealed 6-way adjustable		hardware that is being used, to make sure the cabinet door opens properly.

Lexington Cinnamon Glaze



Shipping Time:	Ships in 5-15 business days	Hinges:	Soft-close
Style:	Raised	Cabinet Interior:	Clear coated natural maple interior
Face Frame:	3/4" x 1-1/2" Solid Wood	Center Stile:	None
Door Frame:	Solid Maple	Assembly Method:	Nail/Screw/Glue
Door Center:	Solid Maple	Finish:	Oil based finish
Sides:	1/2" Plywood	Toe Kick:	1/2" thick, edge banded
Top & Bottom (Wall):	1/2" Plywood	Installation Rail:	3/4" thick x 1-1/2" wide
Bottom (Base):	1/2" Plywood	CARB Compliant:	Yes
Back Panel:	3" wide x 3/4" thick picture frame back with 1/4" plywood center	Door Hinges:	Doors can be flipped for a left or right assembly
Shelves:	3/4" plywood, adjustable, metal shelf rests	Sides Panels Finished:	Yes
Base Cabinet Shelf Depth:	18"		Scribe needs to be used for a wall cabinet against a wall or deeper cabinet/appliance. For base cabinets, leave use at least 3/4" to a 1" filler if base molding is being used, if not, then scribe is sufficient
Drawer Box:	Dovetail drawer boxes, 1/2" thick solid wood side panels	Design Note:	
Drawer Glides:	Full extension, soft closing, undermount glides		
Base Corner Supports:	Metal bracket reinforced corners		
Overlay:	Full		

Cafe Mocha Glaze



Shipping Time:	Ships in 5-15 business days	Cabinet Interior:	Natural Maple (Glass Door Cabinets will have matching interiors)
Style:	Raised Panel	Center Stile:	None
Face Frame:	3/4" Solid Maple	Assembly Method:	Staple/Nail/Glue
Door Frame:	3/4" Solid Maple	Finish:	Hand Applied Stain and Glaze
Door Center:	Solid Maple	Toe Kick:	1/2" Solid Maple
Sides:	1/2"Plywood	Installation Rail:	None
Top & Bottom (Wall):	1/2" Plywood	Wall Cabinet Bottoms Finished (Exterior):	No - Top And Bottom Are Unfinished Plywood
Bottom (Base):	1/2" Plywood	CARB Compliant:	Yes
Back Panel:	1/2" Plywood (Sink Base/Vanity Cabinets - except vanity drawer bases - do not have back panels but do have hanging rails)	Door Hinges:	Pre-Drilled To The Right - Wall Cabinets Can Be Flipped, Base Cabinets Will Have To Have The Hinges Moved To The Opposite Side. Holes Can Be Filled If Preferred, But They Will Only Be Visible When The Door Is Open.
Shelves:	5/8" Thick Plywood, Adjustable with Metal Shelf Rests	Door Hinges.	
Base Cabinet Shelf Depth:	1/2	Toe Kicks Included w/Base	Yes
Drawer Box:	Dovetail, 1/2" Thick Solid Wood Sides, 3/8" Plywood Bottoms	Cabinets: Sides Panels Finished:	Yes
Drawer Glides:	Full Extension, Undermounted, Soft Close, Steel Concealed Drawer Glides		For this full overlay door style, if a cabinet is being installed against a wall, a 1/2" clearance is
Base Corner Supports:	Metal Bracket Reinforcements for Base Cabinets		recommended between the wall and side of the
Overlay:	Full	Installation Note:	cabinet to allow the door to open properly. Scribe molding can usually be used for very narrow spaces,
Hinges:	Soft Close, 4-6 Way Adjustable European Concealed Metal Hinges		however, only choose that option if the design doesn't allow for a 1/2" clearance.

Phoenix Caramel Glaze



Overlay:	Full		
Base Corner Supports:	Metal bracket reinforced corners		
Drawer Glides:	Full extension, soft closing, undermount glides		
Drawer Box:	Dovetail drawer boxes, 1/2" thick solid wood side panels	Design Note:	leave use at least 3/4" to a 1" filler if base molding is being used, if not, then scribe is sufficient
Base Cabinet Shelf Depth:	18"	Design Note:	Scribe needs to be used for a wall cabinet against a wall or deeper cabinet/appliance. For base cabinets
Shelves:	3/4" plywood, adjustable, metal shelf rests	Sides Panels Finished:	Yes
Back Panel:	3" wide x 3/4" thick picture frame back with 1/4" plywood center	Door Hinges:	Doors can be flipped for a left or right assembly
Bottom (Base):	1/2" Plywood	CARB Compliant:	Yes
Top & Bottom (Wall):	1/2" Plywood	Installation Rail:	3/4" thick x 1-1/2" wide
Sides:	1/2" Plywood	Toe Kick:	1/2" thick, edge banded
Door Center:	Solid Maple	Finish:	Oil based finish
Door Frame:	Solid Maple	Assembly Method:	Nail/Screw/Glue
Face Frame:	3/4" x 1-1/2" Solid Wood	Center Stile:	None
Style:	Raised	Cabinet Interior:	Clear coated natural maple interior
Shipping Time:	Ships in 5-15 business days	Hinges:	Soft-close

Nutmeg Twist



Shipping Time:	This finish ships in 5-15 business days	Cabinet Interior:	Matches door finish
Style:	Raised Square	Center Stile:	No center stile on cabinetry 24"W to 36"W
Face Frame:	3/4" Solid Birch	Assembly Method:	Steel Clip
Door Frame:	3/4" Solid Birch	Finish:	Waterborne UV Finish from Sherwin Williams with
Door Center:	Solid Birch	1111311.	Glaze
Sides:	1/2" A-Grade plywood with wood veneer	Toe Kick:	1/2" Plywood
Top & Bottom (Wall):	1/2" A-Grade plywood with wood veneer	Installation Rail:	1/2" Plywood
Bottom (Base):	3/8" A-Grade plywood with wood veneer	Wall Cabinet Bottoms Finished (Exterior):	Yes
Back Panel:	1/2" Picture Frame recess style	CARB Compliant:	Yes
Shelves:	3/4 " A-Grade plywood with wood veneer	Door Hinges:	Hinged To The Right By Default. For Wall Cabine The Face Frame Can Be Flipped. For Base Cabine
Base Cabinet Shelf Depth:	1/2		Unhinge The Door, Flip It, Screw Holes On The Opposite Side To Re-Hinge, And Then Fill The
Drawer Box:	Solid Wood 17mm (close to 3/4") sides, Drawer bottom 1/2" plywood, Drawer length 21".		Original Holes (Touch Up Kit Can Be Purchased For This)
	Dovetail construction, Natural finish.	Toe Kicks Included w/Base	Yes
Drawer Glides:	Undermount, full extension with soft closing feature	Cabinets:	Yes
Base Corner Supports:	Wood corner brackets with wood I-beam	Sides Panels Finished:	For this full overlay door style, if a cabinet side is
Overlay:	construction Full with Butt doors	Installation Note:	being installed against a wall, a narrow clearance may be necessary, depending on the decorative
Hinges:	Concealed 6-way adjustable with Soft Closing Feature		hardware that is being used, to make sure the cabinet door opens properly.

Newberry Merlot



Shipping Time:	This finish ships in 5-15 business days	Cabinet Interior:	Matches door finish
Style:	Raised Square	Center Stile:	No center stile on cabinetry 24"W to 36"W
Face Frame:	3/4" Solid Birch	Assembly Method:	Steel Clip
Door Frame:	3/4" Solid Birch	Finish:	Waterborne UV Finish from Sherwin Williams with
Door Center:	Solid Birch	Toe Kick:	1/2" Plywood
Sides:	1/2" A-Grade plywood with wood veneer		<u> </u>
Top & Bottom (Wall):	1/2" A-Grade plywood with wood veneer	Installation Rail:	1/2" Plywood
Bottom (Base):	1/2" A-Grade plywood with wood veneer	Wall Cabinet Bottoms Finished (Exterior):	Yes
Back Panel:	Full back on bases (3/4" plywood)	CARB Compliant:	Yes
Shelves:	3/4 " A-Grade plywood with wood veneer	Door Hinges:	Hinged To The Right By Default. For Wall Cabinets The Face Frame Can Be Flipped. For Base Cabinets
Base Cabinet Shelf Depth:	1/2		Unhinge The Door, Flip It, Screw Holes On The Opposite Side To Re-Hinge, And Then Fill The
Drawer Box:	Solid Wood 17mm (close to 3/4") sides, Drawer bottom 1/2" plywood, Drawer length 21".		Original Holes (Touch Up Kit Can Be Purchased Fo This)
Drawer Box.	Dovetail construction, Natural finish.	Toe Kicks Included w/Base Cabinets:	Yes
Drawer Glides:	Undermount, full extension with soft closing feature	Sides Panels Finished:	Yes
Base Corner Supports:	Wood corner brackets with wood I-beam construction		For this full overlay door style, if a cabinet side is
Overlay:	Full with butt doors	Installation Note:	being installed against a wall, a narrow clearance may be necessary, depending on the decorative
Hinges:	Concealed 6-way adjustable with Soft Closing Feature		hardware that is being used, to make sure the cabinet door opens properly.

Cayenne Cognac



Shipping Time:	Ships in 5-15 business days	Cabinet Interior:	Natural Maple (Glass Door Cabinets will have matching interiors)
Style:	Raised Panel	Center Stile:	None
Face Frame:	3/4" Solid Maple	Assembly Method:	Staple/Nail/Glue
Door Frame:	3/4" Solid Maple	Finish:	Hand Applied Stain and Glaze
Door Center:	Solid Maple	Toe Kick:	1/2" Solid Maple
Sides:	1/2"Plywood	Installation Rail:	None
Top & Bottom (Wall):	1/2" Plywood	Wall Cabinet Bottoms Finished (Exterior):	No - Top And Bottom Are Unfinished Plywood
Bottom (Base):	1/2" Plywood	CARB Compliant:	Yes
Back Panel:	1/2" Plywood (Sink Base/Vanity Cabinets - except vanity drawer bases - do not have back panels but do have hanging rails)	Door Hinges:	Pre-Drilled To The Right - Wall Cabinets Can Be Flipped, Base Cabinets Will Have To Have The
Shelves:	5/8" Thick Plywood, Adjustable with Metal Shelf Rests		Hinges Moved To The Opposite Side. Holes Can Be Filled If Preferred, But They Will Only Be Visible When The Door Is Open.
Base Cabinet Shelf Depth:	1/2	Toe Kicks Included w/Base	Yes
Drawer Box:	Dovetail, 1/2" Thick Solid Wood Sides, 3/8" Plywood Bottoms	Cabinets: Sides Panels Finished:	Yes
Drawer Glides:	Full Extension, Undermounted, Soft Close, Steel Concealed Drawer Glides		For this full overlay door style, if a cabinet is being installed against a wall, a 1/2" clearance is
Base Corner Supports:	Metal Bracket Reinforcements for Base Cabinets		recommended between the wall and side of the
Overlay:	Full	Installation Note:	cabinet to allow the door to open properly. Scribe molding can usually be used for very narrow spaces,
Hinges:	Soft Close, 4-6 Way Adjustable European Concealed Metal Hinges		however, only choose that option if the design doesn't allow for a 1/2" clearance.

Regency Pomegranate Glaze



Shipping Time:	This finish ships in 5-15 business days	Cabinet Interior:	Matches door finish
Style:	Raised Square (5pc recessed drawer header)	Center Stile:	No center stile on cabinetry 24"W to 36"W
Face Frame:	3/4" Solid Birch	Assembly Method:	Steel Clip
Door Frame:	3/4" Solid Birch	Finish:	Polyurethane Finish with Glaze (Except KT)
Door Center:	MDF with Birch Veneer (MDF is used to avoid cracking/warping)	Toe Kick:	1/2" Plywood
Sides:	1/2" A-Grade plywood with wood veneer	— Installation Rail:	1/2" Plywood
Top & Bottom (Wall):	1/2" A-Grade plywood with wood veneer	Wall Cabinet Bottoms	1/2 Piywood
Bottom (Base):	1/2" A-Grade plywood with wood veneer	Finished (Exterior):	Yes
Back Panel:	1/2" Picture Frame recess style	CARB Compliant:	Yes
Shelves:	3/4 " A-Grade plywood with wood veneer	Door Hinges:	Hinged To The Right By Default. For Wall Cabinet The Face Frame Can Be Flipped. For Base Cabinet Unhinge The Door, Flip It, Screw Holes On The Opposite Side To Re-Hinge, And Then Fill The Original Holes (Touch Up Kit Can Be Purchased Fo
Base Cabinet Shelf Depth:	1/2		
Drawer Box:	Solid Wood 3/5" sides, Drawer bottom 1/2" plywood, Drawer length 21, Dovetail		
	construction, Natural finish.	Toe Kicks Included w/Base Cabinets:	Yes
Drawer Glides:	Epoxy coated metal undermount	Sides Panels Finished:	Yes
Base Corner Supports:	Plastic corner brackets		For this full overlay door style, if a cabinet side is
Overlay:	Full with Butt doors	Installation Note:	being installed against a wall, a narrow clearance may be necessary, depending on the decorative
Hinges:	Concealed 6-way adjustable		hardware that is being used, to make sure the cabinet door opens properly.

Brantley Chocolate Glaze



Shipping Time:	Ships in 3-7 business days	Hinges:	6-way Adjustable, Concealed, European Soft Close Hinges
Style:	Recessed Panel	Cabinet Interior:	UV Coated Natural Interior (Prepped-for-glass cabinets will be finished to match the cabinet
Face Frame:	3/4" x 1-3/4" Birch	Contractilla	fronts)
Door Frame:	3/4" Solid Birch, Mitered Doors	Center Stile:	None (unless listed in the cabinet description) Metal Clip or Glue & Staple: Cabinets come with
Door Center:	Veneered MDF (MDF is used to avoid cracking/warping)	Assembly Method:	Metal Clips (Cleats - not already installed on the cabinets) that can be used to assemble or the
Sides:	1/2" A-Grade Plywood		cabinets can be Glued and Stapled. If Staple & Glued, clips will not be used
Top & Bottom (Wall):	1/2" A-Grade Plywood	Finish:	7 step, acid-catalyzed finish process with a UV coating and brushed glaze
Bottom (Base):	1/2" A-Grade Plywood	Toe Kick:	1/2" Plywood
Back Panel:	1/2" Plywood Full Back	Installation Rail:	None
Shelves:	Adjustable 3/4" w/Front Edge Banding	Wall Cabinet Bottoms Finished (Exterior):	Yes
Base Cabinet Shelf Depth:	1/2	CARB Compliant:	Yes
Drawer Box:	5/8" solid hardwood, dovetailed drawer box, 5/16" Plywood Drawer Box Bottom, 5-Piece drawer front construction	Door Hinges:	Doors come pre-drilled for the hinges, the face frame has marks where to drill and the customer chooses Right or Left during assembly.
Drawer Glides:	Undermount, Full Extension, Soft Close Glides	Toe Kicks Included w/Base Cabinets:	Yes, but there will be a small gap when two cabinets are side by side, so the TKC (8' toe kick) is needed if cabinets are next to each other.
Base Corner Supports:	3/4" Solid Wood Corner Blocks	Sides Panels Finished:	Yes
Overlay:	Full		

Cambridge Saddle Glaze




Shipping Time:	Ships in 3-7 business days	Hinges:	6-way Adjustable, Concealed, European Soft Close Hinges
Style:	Raised Square	Cabinet Interior:	UV Coated Natural Interior (Prepped-for-glass cabinets will be finished to match the cabinet
Face Frame:	3/4" x 1-3/4" Birch	Contar Stiles	fronts)
Door Frame:	3/4" Solid Birch, Mitered Doors	Center Stile:	None (unless listed in the cabinet description) Metal Clip or Glue & Staple: Cabinets come with
Door Center:	Solid Birch	Assembly Method:	Metal Clips (Cleats - not already installed on the cabinets) that can be used to assemble or the
Sides:	1/2" A-Grade Plywood		cabinets can be Glued and Stapled. If Staple & Glued, clips will not be used
Top & Bottom (Wall):	1/2" A-Grade Plywood	Finish:	7 step, acid-catalyzed finish process with a UV coating and brushed glaze
Bottom (Base):	1/2" A-Grade Plywood	Toe Kick:	1/2" Plywood
Back Panel:	1/2" A-Grade Plywood Full Back	Installation Rail:	None
Shelves:	Adjustable 3/4" w/Front Edge Banding	Wall Cabinet Bottoms Finished (Exterior):	Yes
Base Cabinet Shelf Depth:	1/2	CARB Compliant:	Yes
Drawer Box:	5/8" solid hardwood, dovetailed drawer box, 5/16" Plywood Drawer Box Bottom, 5-Piece drawer front construction	Door Hinges:	Doors come pre-drilled for the hinges, the face frame has marks where to drill and the customer chooses Right or Left during assembly.
Drawer Glides:	Undermount, Full Extension, Soft Close Glides	Toe Kicks Included w/Base Cabinets:	Yes, but there will be a small gap when two cabinets are side by side, so the TKC (8' toe kick) is needed if cabinets are next to each other.
Base Corner Supports:	3/4" Solid Wood Corner Blocks	Sides Panels Finished:	Yes
Overlay:	Full		- T

Signature Chocolate



Shipping Time:	This finish ships in 5-15 business days	Cabinet Interior:	Matches door finish
Style:	Raised Square	Center Stile:	No center stile on cabinetry 24"W to 36"W
Face Frame:	3/4" Solid Birch	Assembly Method:	Steel Clip
Door Frame:	3/4" Solid Birch	Finish:	Waterborne UV Finish from Sherwin Williams with
Door Center:	Solid Birch	T W-1	Glaze
Sides:	1/2" A-Grade plywood with wood veneer	Toe Kick:	1/2" Plywood
Top & Bottom (Wall):	1/2" A-Grade plywood with wood veneer	Installation Rail:	1/2" Plywood
Bottom (Base):	3/8" A-Grade plywood with wood veneer	Wall Cabinet Bottoms Finished (Exterior):	Yes
Back Panel:	1/2" Picture Frame recess style	CARB Compliant:	Yes
Shelves:	3/4 " A-Grade plywood with wood veneer	Door Hinges:	Hinged To The Right By Default. For Wall Cabinets The Face Frame Can Be Flipped. For Base Cabinets Unhinge The Door, Flip It, Screw Holes On The Opposite Side To Re-Hinge, And Then Fill The Original Holes (Touch Up Kit Can Be Purchased For This)
Base Cabinet Shelf Depth:	1/2		
Drawer Box:	Solid Wood 17mm (close to 3/4") sides, Drawer bottom 1/2" plywood, Drawer length 21".		
Drawer Box.	Dovetail construction, Natural finish.	Toe Kicks Included w/Base	Yes
Drawer Glides:	Undermount, full extension with soft closing feature	Cabinets:	Yes
Base Corner Supports:	Wood corner brackets with wood I-beam construction	Sides Panels Finished: Installation Note:	For this full overlay door style, if a cabinet side is being installed against a wall, a narrow clearance may be necessary, depending on the decorative hardware that is being used, to make sure the cabinet door opens properly.
Overlay:	Full with Butt doors		
Hinges:	Concealed 6-way adjustable with Soft Closing Feature		

Regency Espresso



Shipping Time:	This finish ships in 5-15 business days	Cabinet Interior:	Matches door finish
Style:	Raised Square (5pc recessed drawer header)	Center Stile:	No center stile on cabinetry 24"W to 36"W
Face Frame:	3/4" Solid Birch	Assembly Method:	Steel Clip
Door Frame:	3/4" Solid Birch	Finish:	Polyurethane Finish with Glaze (Except KT)
Door Center:	MDF with Birch Veneer (MDF is used to avoid cracking/warping)	Toe Kick:	1/2" Plywood
Sides:	1/2" A-Grade plywood with wood veneer		1/2" Plywood
Top & Bottom (Wall):	1/2" A-Grade plywood with wood veneer	Wall Cabinet Bottoms	1/2 Flywood
Bottom (Base):	1/2" A-Grade plywood with wood veneer	Finished (Exterior):	Yes
Back Panel:	1/2" Picture Frame recess style	CARB Compliant:	Yes
Shelves:	3/4 " A-Grade plywood with wood veneer	Door Hinges:	Hinged To The Right By Default. For Wall Cabinets The Face Frame Can Be Flipped. For Base Cabinets Unhinge The Door, Flip It, Screw Holes On The Opposite Side To Re-Hinge, And Then Fill The
Base Cabinet Shelf Depth:	1/2		
D D	Solid Wood 3/5" sides, Drawer bottom 1/2"		Original Holes (Touch Up Kit Can Be Purchased For This)
Drawer Box:	plywood, Drawer length 21, Dovetail construction, Natural finish.	Toe Kicks Included w/Base Cabinets:	Yes
Drawer Glides:	Epoxy coated metal undermount	Sides Panels Finished:	Yes
Base Corner Supports:	Plastic corner brackets	Installation Note:	For this full overlay door style, if a cabinet side is
Overlay:	Full with Butt doors		being installed against a wall, a narrow clearance may be necessary, depending on the decorative
Hinges:	Concealed 6-way adjustable	mstaliation Note.	hardware that is being used, to make sure the cabinet door opens properly.
			Page 40 of 45

Coffee Shaker



Shipping Time:	Ships in 3-7 business days	Hinges:	6-way Adjustable, Concealed, European Soft Close Hinges
Style:	Shaker	Cabinet Interior:	UV Coated Natural Interior (Prepped-for-glass cabinets will be finished to match the cabinet
Face Frame:	3/4" x 1-3/4" Birch	Camban Stilla	fronts)
Door Frame:	3/4" Solid Birch	Center Stile:	None (unless listed in the cabinet description) Metal Clip or Glue & Staple: Cabinets come with
Door Center:	Solid Birch	Assembly Method:	Metal Clips (Cleats - not already installed on the cabinets) that can be used to assemble or the
Sides:	1/2" A-Grade Plywood		cabinets can be Glued and Stapled. If Staple & Glued, clips will not be used
Top & Bottom (Wall):	1/2" A-Grade Plywood	Finish:	7 step, acid-catalyzed finish process with a UV coating
Bottom (Base):	1/2" A-Grade Plywood	Toe Kick:	1/2" Plywood
Back Panel:	1/2" A-Grade Plywood Full Back	Installation Rail:	None
Shelves:	Adjustable 3/4" w/Front Edge Banding	Wall Cabinet Bottoms Finished (Exterior):	Yes
Base Cabinet Shelf Depth:	1/2	CARB Compliant:	Yes
Drawer Box:	5/8" solid hardwood, dovetailed drawer box, 5/16" Plywood Drawer Box Bottom, 5-Piece drawer front construction	Door Hinges:	Doors come pre-drilled for the hinges, the face frame has marks where to drill and the customer chooses Right or Left during assembly.
Drawer Glides:	Undermount, Full Extension, Soft Close Glides	Toe Kicks Included w/Base Cabinets:	Yes, but there will be a small gap when two cabinets are side by side, so the TKC (8' toe kick) is needed if cabinets are next to each other.
Base Corner Supports:	3/4" Solid Wood Corner Blocks	Sides Panels Finished:	Yes
Overlay:	Full	_ Sides Fullers Fillished.	

Dark Chocolate Shaker




Shipping Time:	Ships in 3-7 business days	Hinges:	6-way Adjustable, Concealed, European Soft Close Hinges
Style:	Shaker	Cabinet Interior:	UV Coated Natural Interior (Prepped-for-glass cabinets will be finished to match the cabinet fronts)
Face Frame:	3/4" x 1-3/4" Birch	Center Stile:	None (unless listed in the cabinet description)
Door Frame:	3/4" Solid Birch, Mortise & Tenon Doors		Metal Clip or Glue & Staple: Cabinets come with
Door Center:	Veneered MDF Center Panel (MDF is used to avoid cracking/warping)	Assembly Method:	Metal Clips (Cleats - not already installed on the cabinets) that can be used to assemble or the
Sides:	1/2" A-Grade Plywood		cabinets can be Glued and Stapled. If Staple & Glued, clips will not be used
Top & Bottom (Wall):	1/2" A-Grade Plywood	Finish:	7 step, acid-catalyzed finish process with a UV coating and brushed glaze
Bottom (Base):	1/2" A-Grade Plywood	Toe Kick:	1/2" Plywood
Back Panel:	1/2" A-Grade Plywood Full Back	Installation Rail:	None
Shelves:	Adjustable 3/4" w/Front Edge Banding	Wall Cabinet Bottoms Finished (Exterior):	Yes
Base Cabinet Shelf Depth:	1/2	CARB Compliant:	Yes
Drawer Box:	5/8" solid hardwood, dovetailed drawer box, 5/16" Plywood Drawer Box Bottom, 5-Piece drawer front construction	Door Hinges:	Doors come pre-drilled for the hinges, the face frame has marks where to drill and the customer chooses Right or Left during assembly.
Drawer Glides:	Undermount, Epoxy Drawer Glides	Toe Kicks Included w/Base Cabinets:	Yes, but the SM-TKC (8' toe kick) is needed for all base cabinets to cover the unfinished sides since
Base Corner Supports:	3/4" Solid Wood Corner Blocks		the included toe kick fits in between the plywood side panels
Overlay:	Full	Sides Panels Finished:	Yes

Brazilian Shaker



Shipping Time:	This finish ships in 5-15 business days	Cabinet Interior:	Matches door finish
Style:	Shaker	Center Stile:	No center stile on cabinetry 24"W to 36"W
Face Frame:	3/4" Solid Birch	Assembly Method:	Steel Clip
Door Frame:	3/4" Solid Birch	Finish:	Waterborne UV Finish from Sherwin Williams
Door Center:	MDF with Birch Veneer (MDF is used to avoid cracking/warping)	Toe Kick:	1/2" Plywood
Sides:	1/2" A-Grade plywood with wood veneer	Installation Rail:	1/2" Plywood
Top & Bottom (Wall):	1/2" A-Grade plywood with wood veneer	Wall Cabinet Bottoms	Yes
Bottom (Base):	3/8" A-Grade plywood with wood veneer	Finished (Exterior):	res
Back Panel:	1/2" Picture Frame recess style	CARB Compliant:	Yes
Shelves:	3/4 " A-Grade plywood with wood veneer	Door Hinges: Toe Kicks Included w/Base Cabinets:	Hinged To The Right By Default. For Wall Cabinets The Face Frame Can Be Flipped. For Base Cabinets Unhinge The Door, Flip It, Screw Holes On The Opposite Side To Re-Hinge, And Then Fill The Original Holes (Touch Up Kit Can Be Purchased For This) Yes
Base Cabinet Shelf Depth:	1/2		
Drawer Box:	Solid Wood 17mm (close to 3/4") sides, Drawer bottom 1/2" plywood, Drawer length 21".		
	Dovetail construction, Natural finish.		
Drawer Glides:	Undermount, full extension with soft closing feature	Sides Panels Finished:	Yes
Base Corner Supports:	Wood corner brackets with wood I-beam construction	Installation Note:	For this full overlay door style, if a cabinet side is being installed against a wall, a narrow clearance may be necessary, depending on the decorative hardware that is being used, to make sure the cabinet door opens properly.
Overlay:	Full with butt doors		
Hinges:	Concealed 6-way adjustable with Soft Closing Feature		

Southport Espresso Shaker



Shipping Time:	Ships in 5-15 business days	Hinges:	Soft-close
Style:	Shaker	Cabinet Interior:	Clear coated natural maple interior
Face Frame:	3/4" x 1-1/2" Solid Wood	Center Stile:	None
Door Frame:	Solid Maple	Assembly Method:	Nail/Screw/Glue
Door Center:	Solid Maple	Finish:	Oil based finish
Sides:	1/2" Plywood	Toe Kick:	1/2" thick, edge banded
Top & Bottom (Wall):	1/2" Plywood	Installation Rail:	3/4" thick x 1-1/2" wide
Bottom (Base):	1/2" Plywood	CARB Compliant:	Yes
Back Panel:	3" wide x 3/4" thick picture frame back with 1/4" plywood center	Door Hinges:	Doors can be flipped for a left or right assembly
Shelves:	3/4" plywood, adjustable, metal shelf rests	Sides Panels Finished:	Yes
Base Cabinet Shelf Depth:	18"	Design Note:	Scribe needs to be used for a wall cabinet against a wall or deeper cabinet/appliance. For base cabinets, leave use at least 3/4" to a 1" filler if base molding is being used, if not, then scribe is sufficient
Drawer Box:	Dovetail drawer boxes, 1/2" thick solid wood side panels		
Drawer Glides:	Full extension, soft closing, undermount glides		
Base Corner Supports:	Metal bracket reinforced corners		
Overlay:	Full		

Espresso Bean



Shipping Time:	Ships in 5-15 business days	Cabinet Interior:	Natural Maple (Glass Door Cabinets will have matching interiors)
Style:	Flat Panel with Decorative Groove	Center Stile:	None
Face Frame:	3/4" Solid Maple	Assembly Method:	Staple/Nail/Glue
Door Frame:	3/4" Solid Maple	Finish:	Hand Applied Stain and Glaze
Door Center:	Solid Maple	Toe Kick:	1/2" Solid Maple
Sides:	1/2"Plywood	Installation Rail:	None
Top & Bottom (Wall):	1/2" Plywood	Wall Cabinet Bottoms Finished (Exterior):	No - Top And Bottom Are Unfinished Plywood
Bottom (Base):	1/2" Plywood	CARB Compliant:	Yes
Back Panel:	1/2" Plywood (Sink Base/Vanity Cabinets - except vanity drawer bases - do not have back panels but do have hanging rails)	Door Hinges:	Pre-Drilled To The Right - Wall Cabinets Can Be Flipped, Base Cabinets Will Have To Have The Hinges Moved To The Opposite Side. Holes Can Be Filled If Preferred, But They Will Only Be Visible When The Door Is Open.
Shelves:	5/8" Thick Plywood, Adjustable with Metal Shelf Rests		
Base Cabinet Shelf Depth:	1/2	Toe Kicks Included w/Base	Yes
Drawer Box:	Dovetail, 1/2" Thick Solid Wood Sides, 3/8" Plywood Bottoms	Cabinets: Sides Panels Finished:	Yes
Drawer Glides:	Full Extension, Undermounted, Soft Close, Steel Concealed Drawer Glides	Installation Note:	For this full overlay door style, if a cabinet is being installed against a wall, a 1/2" clearance is recommended between the wall and side of the cabinet to allow the door to open properly. Scribe molding can usually be used for very narrow spaces, however, only choose that option if the design doesn't allow for a 1/2" clearance.
Base Corner Supports:	Metal Bracket Reinforcements for Base Cabinets		
Overlay:	Full		
Hinges:	Soft Close, 4-6 Way Adjustable European Concealed Metal Hinges		